

# **OTD500**

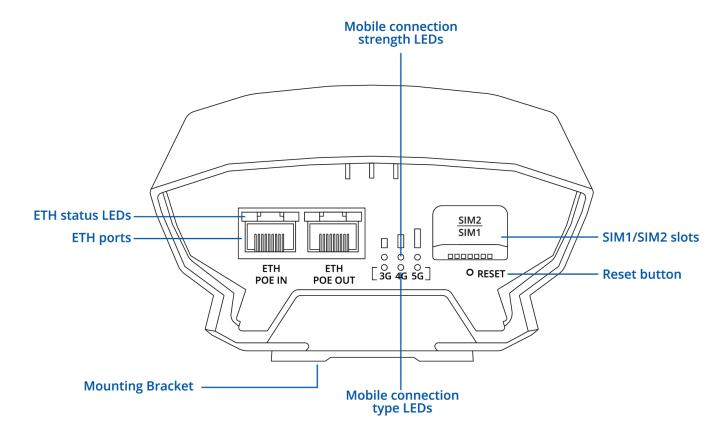
v1.21



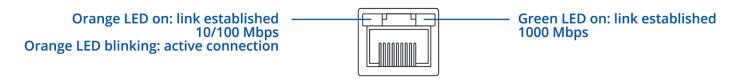


# **HARDWARE**

#### **FRONT VIEW**



#### **RJ45 LED MEANING**





# **FEATURES**

## Mobile

Mobile module	5G Sub-6Ghz SA/NSA 2.4/3.4Gbps DL (4x4 MIMO), 900/550 Mbps UL (2x2); 4G (LTE) – LTE Cat 19 1.6Gbps DL, Cat 18 200Mbps UL; 3G – 42 Mbps DL, 5.76Mbps UL	
3GPP Release	Release 16	
eSIM	Consumer type eSIM, profile download and removal operations, up to 7 eSIM profiles does not include data plans	
SIM switch	2 SIM cards, auto-switch cases: weak signal, data limit, SMS limit, roaming, no network, network denied, data connection fail, SIM idle protection	
Status	IMSI, ICCID, operator, operator state, data connection state, network type, bandwidth connected band, signal strength (RSSI), SINR, RSRP, RSRQ, EC/IO, RSCP, data sent/received, LAC, TAC, cell ID, ARFCN, UARFCN, EARFCN, MCC, and MNC	
SMS	SMS status, SMS configuration, EMAIL to SMS, SMS to EMAIL, SMS to HTTP, SMS to SMS, scheduled SMS, SMS autoreply, SMPP	
USSD	Supports sending and reading Unstructured Supplementary Service Data messages	
Block/Allow list	Operator block/allow list (by country or separate operators)	
Band management	Band lock, Used band status display	
SIM idle protection service	Provides the possibility to configure the router to periodically switch to the unused SIM card and establish a data connection in order to prevent the SIM card from being blocked	
SIM PIN code management	SIM PIN code management enables setting, changing, or disabling the SIM card's PIN	
APN	Auto APN	
Bridge	Direct connection (bridge) between mobile ISP and device on LAN	
Passthrough	Router assigns its mobile WAN IP address to another device on LAN	
Framed routing	Framed routing: support an IP network behind 5G UE	
Ethernet		
ETHERNET	2 x ETH ports (can be configured as WAN), 10/100/1000 Mbps, compliance with IEEE 802.3, IEEE 802.3u, 802.3az standards, supports auto MDI/MDIX crossover	
POE IN		
PoE ports	1 x PoE In	
PoE standards	802.3af/at	





## **POE OUT**

PoE ports	1 x PoE Out
PoE standards	802.3af Alternative B
PoE Max Power per Port (at PSE)	15 W Max (power supply unit dependent)



## Network

Routing	Static routing, Dynamic routing (BGP, OSPF v2, RIP v1/v2, EIGRP, NHRP), Policy based routing
Network protocols	TCP, UDP, IPv4, IPv6, ICMP, NTP, DNS, HTTP, HTTPS, FTP, SMTP, SSL v3, TLS, ARP, VRRP, PPP, PPPoE, UPNP, SSH, DHCP, Telnet, SMPP, SNMP, MQTT, Wake On Lan (WOL), VXLAN
VoIP passthrough support	H.323 and SIP-alg protocol NAT helpers, allowing proper routing of VoIP packets
Connection monitoring	Ping Reboot, Wget Reboot, Periodic Reboot, LCP and ICMP for link inspection
Firewall	Port forward, traffic rules, custom rules, TTL target customisation
Firewall status page	View all your Firewall statistics, rules, and rule counters
Ports management	View device ports, enable and disable each of them, turn auto-configuration on or off, change their transmission speed, and so on
Network topology	Visual representation of your network, showing which devices are connected to which other devices
DHCP	Static and dynamic IP allocation, DHCP relay, DHCP server configuration, status, static leases: MAC with wildcards
QoS / Smart Queue Management (SQM)	Traffic priority queuing by source/destination, service, protocol or port, WMM, 802.11e
DDNS	Supported >25 service providers, others can be configured manually
DNS over HTTPS	DNS over HTTPS proxy enables secure DNS resolution by routing DNS queries over HTTPS
Network backup	VRRP, Wired options, each of which can be used as an automatic Failover
Load balancing	Balance Internet traffic over multiple WAN connections
Hotspot	Captive portal (hotspot), internal/external Radius server, Radius MAC authentication, SMS authorisation, SSO authentication, internal/external landing page, walled garden, user scripts, URL parameters, user groups, individual user or group limitations, user management, 9 default customisable themes and optionality to upload and download customised hotspot themes
SSHFS	Possibility to mount remote file system via SSH protocol
VRF support	Initial virtual routing and forwarding (VRF) support
Traffic Management	Real-time monitoring, wireless signal charts, traffic usage history



# **Security**

Authentication	Pre-shared key, digital certificates, X.509 certificates, TACACS+, Internal & External RADIUS users authentication, IP & login attempts block, time-based login blocking, built-in random password generator
Firewall	Preconfigured firewall rules can be enabled via WebUI, unlimited firewall configuration via CLI, DMZ, NAT, NAT-T, NAT64
Attack prevention	DDOS prevention (SYN flood protection, SSH attack prevention, HTTP/HTTPS attack prevention), port scan prevention (SYN-FIN, SYN-RST, X-mas, NULL flags, FIN scan attacks)
VLAN	Port and tag-based VLAN separation
Mobile quota control	Mobile data limit, customizable period, start time, warning limit, phone number
WEB filter	Blacklist for blocking out unwanted websites, Whitelist for specifying allowed sites only
Access control	Flexible access control of SSH, Web interface, CLI and Telnet
ТРМ	Identification and authentication module, TPM 2.0 standard
SSL certificate generation	Let's Encrypt and SCEP certificate generation methods
802.1x	Port-based network access control server



#### **VPN**

OpenVPN	Multiple clients and a server can run simultaneously, 27 encryption methods	
OpenVPN Encryption	DES-CBC 64, RC2-CBC 128, DES-EDE-CBC 128, DES-EDE3-CBC 192, DESX-CBC 192 BF-CBC 128, RC2-40-CBC 40, CAST5-CBC 128, RC2-64-CBC 64, AES-128-CBC 128, AES-128-CFB 128, AES-128-CFB1 128, AES-128-CFB8 128, AES-128-OFB 128, AES-128-GCM 128, AES-192-CFB 192, AES-192-CFB1 192, AES-192-CFB 192, AES-192-CFB 192, AES-192-CBC 192, AES-192-GCM 192, AES-256-GCM 256, AES-256-CFB 256, AES-256-CBC 256	
IPsec	XFRM, IKEv1, IKEv2, with 14 encryption methods for IPsec (3DES, DES, AES128, AES192, AES256, AES128GCM8, AES192GCM8, AES256GCM8, AES128GCM12, AES192GCM12, AES256GCM12, AES128GCM16, AES192GCM16, AES256GCM16)	
GRE	GRE tunnel, GRE tunnel over IPsec support	
PPTP, L2TP	Client/Server instances can run simultaneously, L2TPv3, L2TP over IPsec support	
Stunnel	Proxy designed to add TLS encryption functionality to existing clients and servers without any changes in the program's code	
DMVPN	Method of building scalable IPsec VPNs, Phase 2 and Phase 3 and Dual Hub support	
SSTP	SSTP client instance support	
ZeroTier	ZeroTier VPN client support	
WireGuard	WireGuard VPN client and server support	
Tinc	Tinc offers encryption, authentication and compression in it's tunnels. Client and server support.	
Tailscale	Tailscale offers speed, stability, and simplicity over traditional VPNs. Encrypted point-to-point connections using the open source WireGuard protocol	
OPC UA		
Supported modes	Client, Server	
Supported connection types	TCP	
MODBUS		
Supported modes	Server, Client	
Supported connection types	TCP	
Custom registers	MODBUS TCP custom register block requests, which read/write to a file inside the router, and can be used to extend MODBUS TCP Client functionality	
Supported data formats	8-bit: INT, UINT; 16-bit: INT, UINT (MSB or LSB first); 32-bit: float, INT, UINT (ABCD (big-endian), DCBA (little-endian), CDAB, BADC), HEX, ASCII	



## **DATA TO SERVER**

Protocol	HTTP(S), MQTT, Azure MQTT
Data to server	Extract parameters from multiple sources and different protocols, and send them all to a single server; Custom LUA scripting, allowing scripts to utilize the router's Data to server feature
MQTT Gateway	
Modbus MQTT Gateway	Allows sending commands and receiving data from MODBUS Server through MQTT broker
DNP3	
Supported modes	Station, Outstation
Supported connection	TCP
DLMS/COSEM	
DLMS Support	DLMS - standard protocol for utility meter data exchange
Supported modes	Client
Supported connection types	TCP
API	
Teltonika Networks Web API (beta) support	Expand your device's possibilities by using a set of configurable API endpoints to retrieve or change data. For more information, please refer to this documentation: <a href="https://developers.teltonika-networks.com">https://developers.teltonika-networks.com</a>



# **Monitoring & Management**

WEB UI	HTTP/HTTPS, status, configuration, FW update, CLI, troubleshoot, multiple event log servers, firmware update availability notifications, event log, system log, kernel log, Internet status
FOTA	Firmware update from server, automatic notification
SSH	SSH (v1, v2)
Email	Receive email message status alerts of various services
SMS	SMS status, SMS configuration
Call	Reboot, Status, Mobile data on/off, Output on/off, answer/hang-up with a timer
TR-069	OpenACS, EasyCwmp, ACSLite, tGem, LibreACS, GenieACS, FreeACS, LibCWMP, Friendly tech, AVSystem
MQTT	MQTT Broker, MQTT publisher
SNMP	SNMP (v1, v2, v3), SNMP Trap, Brute force protection
JSON-RPC	Management API over HTTP/HTTPS
RMS	Teltonika Remote Management System (RMS)
IoT Platforms	
ThingWorx	Allows monitoring of: WAN Type, WAN IP, Mobile Operator Name, Mobile Signal Strength, Mobile Network Type
Cumulocity - Cloud of Things	Allows monitoring of: Device Model, Revision and Serial Number, WAN Type and IP, Mobile Cell ID, ICCID, IMEI, Connection Type, Operator, Signal Strength. Has reboot and firmware upgrade actions
Azure IoT Hub	Can be configured with Data to Server to send all the available parameters to the cloud. Has Direct method support which allows to execute RutOS API calls on the IoT Hub. Also has Plug and Play integration with Device Provisioning Service that allows zero-touch device provisioning to IoT Hubs
AWS IoT Core	Utility to interact with the AWS cloud platform. Jobs Support: Call the device's API using AWS Jobs functionality
System Characteristics	
СРИ	MediaTek, Dual-core, 880 MHz, MIPS1004Kc
RAM	256 MB, DDR3
FLASH storage	16 MB serial NOR flash, 256 MB serial NAND flash



Firmware / Co	onfigura	tion
---------------	----------	------

i ii ii ware / Ooii ii garation			
WEB UI	Update FW from file, check FW on server, configuration profiles, configuration backup		
FOTA	Update FW		
RMS	Update FW/configuration for multiple devices at once		
Keep settings	Update FW without losing current configuration		
Factory settings reset	A full factory reset restores all system settings, including the IP address, PIN, and use data to the default manufacturer's configuration		
FIRMWARE CUSTOMISATION			
Operating system	RutOS (OpenWrt based Linux OS)		
Supported languages	Busybox shell, Lua, C, C++, and Python, Java in Package manager		
Development tools	SDK package with build environment provided		
GPL customization	You can create your own custom, branded firmware and web page application by changing colours, logos, and other elements in our firmware to fit your or your clients needs		
Package Manager	The Package Manager is a service used to install additional software on the device		
Power			
Connector	RJ45 Socket		
Input voltage range	42.5–57.0 VDC, reverse polarity protection, voltage surge/transient protection		
Input voltage range for PoE	42.5-57.0 VDC, reverse polarity protection, voltage surge/transient protection		
Power consumption	Idle: < 2.5 W / Max: < 9 W / PoE Max < 24 W		
Physical Interfaces			
Ethernet	2 x RJ45 ports, 10/100/1000 Mbps		
Status LEDs	3 x Mobile connection type, 3 x Mobile connection strength, 4 x ETH status LEDs		
SIM	2 x SIM slots (Mini SIM – 2FF), 1.8 V/3 V		
Power	RJ45, PoE In, 42.5 – 57.0 VDC		
Antennas	4 x internal antennas		
Antennas specifications	$4\times617$ - 960 / 1695 - 2690 / 3300 - 4200 / 4200 - 5000MHz, 50 $\Omega,$ VSWR 3.5, gain 4.9 dBi, omnidirectional		
Reset	Reboot/User default reset/Factory reset button		



Physical Specification	Phy	vsical	Spe	cific	ation
------------------------	-----	--------	-----	-------	-------

Casing material	Plastic (PC+ASA)
Dimensions (W x H x D)	110 x 49.30 x 235 mm
Weight	385 g
Mounting options	Mounting bracket (for vertical flat surface or pole mounting)
Operating Environment	
Operating temperature	-40 °C to 55 °C
Operating humidity	10% to 90% non-condensing
Ingress Protection Rating	IP55
Regulatory & Type Approvals	
Regulatory	CE, UKCA, RCM, CB, EAC, UCRF, WEEE
EMC Emissions & Immunity	
Standards	EN 55032:2015 + A11:2020 + A1:2020; EN 55035:2017 + A11:2020; EN IEC 61000-3-2: 2019 + A1:2021; EN 61000-3-3: 2013 + A1:2019 + A2:2021; EN 301 489-1 V2.2.3; EN 301 489-52 V1.2.1
ESD	EN 61000-4-2:2009
Radiated Immunity	EN IEC 61000-4-3:2020
EFT	EN 61000-4-4:2012
Surge Immunity (AC Mains Power Port)	EN 61000-4-5:2014 + A1:2017
cs	EN 61000-4-6:2014
DIP	EN 61000-4-11:2020
RF	
Standards	EN 301 908-1 V13.1.1 EN 301 908-2 V13.1.1 EN 301 908-13 V13.1.1 EN 301 908-25 V15.1.1_15.0.6
Safety	
Standards	<b>CE:</b> EN IEC 62368-1:2020 + A11:2020, EN 62311:2020 <b>RCM:</b> AS/NZS 62368.1:2022 <b>CB:</b> IEC 62368-1:2018



#### **ORDERING**

#### **STANDARD PACKAGE\***







- OTD500 Router
- Router Holder
- QSG (Quick Start Guide)
- Packaging Box
- \* Standard package contents are different for provided standard order codes.

For more information on all available packaging options - please contact us directly.

#### **CLASSIFICATION CODES**

**HS Code:** 851762 **HTS:** 8517.62.00

#### **AVAILABLE VERSIONS**

OTD500 1\*\*\*\*\* EMEA<sup>1</sup>, APAC, Brazil **5G NR:** n1, n3, n5, n7, n8, n20, n28, n38, n40, n41,

n71, n75, n76, n77, n78

4G (LTE-FDD): B1, B3, B5, B7, B8, B20, B28, B32,

B71

4G (LTE-TDD): B38, B40, B41, B42, B43

3G: B1, B5, B8

1 - Regional availability - excluding Russia, Belarus & Iran

# **OTD500 SPATIAL MEASUREMENTS**

OTD500100000 / Standard

Package




# PHYSICAL SPECIFICATION

Device housing (W x H x D)*	110 x 49.30 x 235 mm	
Box (W x H x D):	110 x 51 x 235 mm	
	*Housing measurements are presented without antenna connectors and screws; for	

\*Housing measurements are presented without antenna connectors and screws; for measurements of other device elements look to the sections below.

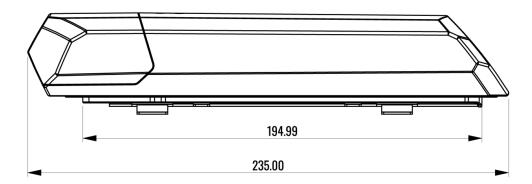
## **TOP VIEW**

The figure below depicts the measurements of device and its components as seen from the top:



#### **RIGHT VIEW**

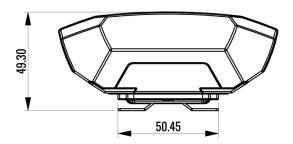
The figure below depicts the measurements of device and its components as seen from the right side:





## **FRONT VIEW**

The figure below depicts the measurements of device and its components as seen from the front panel side:



#### **MOUNTING SPACE REQUIREMENTS**

The figure below depicts an approximation of the device's dimensions when cables and antennas are attached:

